

# **CRAWFORD COUNTY PUBLIC HEALTH**

PREVENT • PROMOTE • PROTECT

April 2016 (1st Qtr.)

## **Quarterly Report to the Crawford District Advisory Council**

## NALOXONE DISTRIBUTED TO BUCYRUS POLICE DEPT.

The Ohio Mental Health & Addiction Services (OhioMHAS) provided funds to every county health department to distribute naloxone and Project DAWN kits (Death Avoidance With Naloxone) to local law enforcement, emergency personnel, and first responders. Crawford County Public Health was allocated \$1,800 to fill requests from those agencies. The funding is available through June 30, 2016.

In March 2015, Bucyrus Police
Department requested 6 Project
DAWN kits & 14 refills. There are still
supplies left if any other first
responders would like to carry
Naloxone as they respond to calls
regarding drug overdose.



#### **ZIKA VIRUS**

Although not a new virus, 2015 marked the first widespread transmission of the Zika virus in the Americas. For the first time, the virus seems to be connected to



Yellow fever mosquito, Aedes aegypti, which can carry dengue, chikungunya or Zika viruses. Photo by the Centers for Disease Control and Prevention.

a steep increase in birth defects, including microcephaly (abnormal smallness of the head). Coinciding with the Zika virus has been a rise in the number of cases of Guillain-Barré syndrone (a disorder in which the body's immune system attacks part of the peripheral nervous system). The most common symptoms of Zika virus are fever, rash, joint pain, and conjunctivitis (red eyes). People usually don't get sick enough to go to the hospital, and they very rarely die of Zika. Zika virus is spread to people primarily through the bite of an infected Aedes aegypti mosquito found in the tropics and in the southern United States. However, it has also been reported in non-travelers after their sexual partners returned from an affected area and developed symptoms. In Ohio, we do not have the Aedes aegypti mosquito, but we do have a related mosquito, the Asian tiger mosquito (Aedes albopictus) that may potentially transmit Zika virus.

The best way to avoid Zika virus infection and other mosquito-borne diseases is to prevent mosquito bites:

• When outdoors, wear <u>Environmental Protection</u> <u>Agency (EPA) registered insect repellents</u>. All EPA

- registered insect repellents have been evaluated for effectiveness. Always follow the product label instructions.
- Unlike many mosquitoes, the Asian tiger mosquitoes are most active during the day and are most common in shade conditions. Be sure to use insect repellent and wear long sleeves and pants where these mosquitoes are active.
- Make sure you have good screens on your windows and doors to keep mosquitoes out.
- Yellow fever mosquitoes and Asian tiger mosquitoes are both container breeding
  mosquitoes. They do not breed in ponds, puddles or marshes. Remove their breeding sites by
  emptying standing water from flower pots, buckets and barrels. Change the water in pet
  dishes, and replace the water in bird baths weekly. Drill holes in tire swings so water drains
  out. Keep children's wading pools empty and on their sides when they aren't being used.

#### **FOOD SAFETY AWARD WINNERS**

The food licensing year runs from March 1 – February 28. The 2015 licensing year ended this quarter and we are pleased to see seventeen (17) facilities qualify for a food safety award. This years winners are: Buckeye Central Schools, Bucyrus Elementary & High Schools, Crestline Child Care, Crestline High School, The Daily Scoop (Bucyrus), Heartland Care Center (Bucyrus), Katering Kountry Style (Bucyrus), Kentucky Fried Chicken (Galion/Polk Township), Little Athens (Bucyrus), Maplecrest Assisted Living (Bucyrus), Taco Bell (Bucyrus), Walmart, Wynford Elementary and High Schools and Wagon Wheel Campground (Shelby/Auburn Township).

The criteria to receive a food safety award includes: 0 critical violations for the entire licensing year, 3 or fewer non-critical violations, submission of proof of Food Safety Training and submission of a sick policy to ensure employees that are ill are not preparing food.

#### **ENVIRONMENTAL DIVISION 1ST QUARTER NUMBERS:**

Food Licenses Issued (Risk Levels 1-4)	137	Food Inspections	51
Mobile Food Licenses Issued	14	Food Re-Inspections	0
Vending Food Licenses Issued	26	Water Hauler Inspections	2
Household Sewage Treatment System Permits	2	Septic System Inspections	2
Private Water System Permits	3	Solid Waste Inspections	4
Water Samples Submitted for Analysis	21	Rabies (Bites/Exposures) Reported	19

#### **ENVIRONMENTAL HEALTH DIVISION**

We continue to complete the final requirements for the procurement of the Ohio EPA grant monies to repair and/or replace failing household sewage treatment systems in Oceola (Tod Township). We are still projected to receive \$132,000 for the Oceola project and all contracts should be in place soon.

In March we attended a regional meeting concerning the updates that have been made to the Ohio Dept. of Health Campground Rules and Regulations. Several significant changes have been made and will be enforced by our department.

#### **ACCREDITATION**

The Community Health Assessment Report will be presented to the public on May 16, 2016 from 10:00am – 12:00pm (noon) at Grace



Point Church, 683 Portland Way North, Galion, OH 44833. This presentation will be based on the data collected from Crawford County youth and adults. The local data about Crawford County residents is reported along with health information from national, state and local data sources. The health status assessment is invaluable because it serves as a guide for strategic planning and decision-making. It can help our community identify new health concerns, measure the impact of current community efforts, and guide the use of local resources. The presentation is open to the public and we encourage all residents of Crawford County to attend.

#### **EPIDEMIOLOGY TRACKING & SURVEILLANCE**

Confirmed, probable and suspected reportable Infectious Diseases from January 1 through March

31, 2016 within our jurisdiction:

REPORTABLE CONDITION	# OF CASES
Chlamydia	18
Hepatitis C	10
Gonorrhea	3
Lyme Disease	3
Influenza Associated Hospitalization	2
Mycobacterial Disease (Not TB)	1
Salmonella	1
Legionnaires' Disease	1
Cryptosporidiosis	1
Campylobacteriosis	1

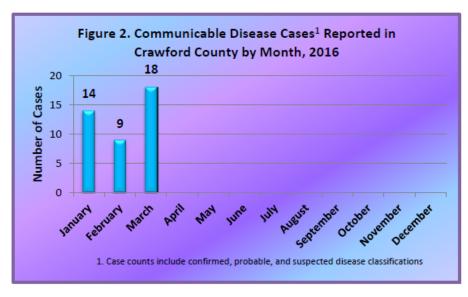


Figure 2. displays the number of reportable disease cases occurring in Crawford County this year.

#### HELP ME GROW DIVISION (STATE FY 2016 FUNDING - JULY 1, 2015 TO JUNE 30, 2016)



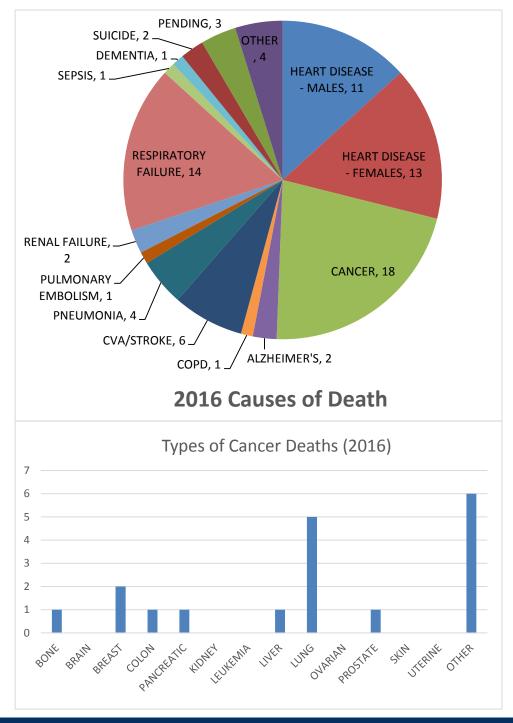
#### **HELP ME GROW HIGHLIGHTS**

- This quarter in Help Me Grow we continued our outreach efforts by distributing OH BABY! Kits to area OB/GYN's and birthing hospitals. The kits are provided by the Ohio Department of Health and includes information on nutrition, breastfeeding, safe sleep, becoming new parents, and has a Fever Scan strip, Read to Your Bunny book, growth chart and emergency number magnet.
- Despite ever tightening restrictions on who is eligible for our programs, we continue to meet state targets. Nonetheless, we still struggle at times with maintaining some families in our programs due to parental drug involvement. We have outreached to local resources such as ADAMH Board and Maryhaven to educate ourselves about addiction and the recovery process to better serve these families.
- Our staff is currently being trained in the "Happiest Baby" Education Program. It is a child abuse and prevention program designed to teach families how to better cope with their newborn through age 5 sleep challenges.
- In February, our Early Intervention Program formally transitioned from Ohio Department of Health to Ohio Department of Developmental Disabilities. With the change, many ODH staff went to DODD. Our services at the local level will remain the same through at least July 1, 2017.
- Our Healthy Families Program is busy preparing for accreditation and a site visit planned for mid- August. Danelle Barney, our county's Healthy Families Grant Manager, is busy writing county specific policies for the 12 Healthy Families America Benchmarks relating to maternal and child health.
- This quarter in HMG we made 470 home visits serving a total of 165 children in our three programs: Home Visiting (Parent Education for first time parents); Healthy Families (Parent Education for second time parents and beyond); and Early Intervention (family centered services for children with a developmental delay or medical condition likely to result in a delay).
- Help Me Grow Staff (comprised of 7 individuals) made a total of 511 home visits.

#### **VITAL STATISTICS**

From January 1 – March 31, 2016 our office has reported the following:

January	February	March	Total
34	20	29	83
33	23	29	85
0	0	0	0
106	73	98	277
66	122	97	285
	34 33 0 106	34 20 33 23 0 0 106 73	34     20     29       33     23     29       0     0     0       106     73     98



#### NURSING DIVISION - 1ST QUARTER HIGHLIGHTS

#### **Immunization Program**

 A total of 247 clients were seen and 568 vaccines were given this quarter

#### **Children with Medical Handicaps**

- We currently have a total of 104 children we assist with this program
- \$3,370 billed and have received \$2,140

#### **Communicable Disease**

- The Nursing Department investigated 77 communicable diseases the first quarter of the year: 36 Hepatitis C, 3 Hepatitis B, 23 Chlamydia and 15 miscellaneous diseases.
- Nurses go to Maryhaven every 6 weeks for communicable disease education and testing

#### **Lead Program**

- 6 Lead Screenings performed
- 4 clients receiving Lead Case Management

#### **STD/HIV Program**

 There were 19 clients tested for HIV & 21 clients tested for Chlamydia/Gonorrhea at the Health Department. Of the clients tested for STD's, 3 received antibiotic treatment.

#### **School Nursing**

- We provided 1,359 nursing hours in the schools and billed \$44,877.00
- We provide services for five of our county's school districts: Buckeye Central, Bucyrus, Colonel Crawford, Crestline & Wynford. (We also fill in for the nurse at Fairway/Waycraft, as needed.)

#### **Jail Nursing**

- Nurses worked 407 hours at the Crawford County Jail and billed \$14,366.25
- Statistics: 331 inmates booked in, 210 physicals completed, 339 sick inmates seen, and 50 treated for drug and/or alcohol withdrawal

#### **Council on Aging**

- 76 clients seen
- Nurse worked 71 hours and billed \$2,586.64

#### **Miscellaneous**

- Child Passenger Safety Educational Classes
- Blood Pressure Checks
- TB Skin Tests
- Visual Exams for foster child placement
- Child Fatality Review meeting
- Head Checks



## WIC DIVISION FOR JANUARY - MARCH 2016 (FEDERAL FY 2016 - OCTOBER-SEPTEMBER)

• Show Rates for January, February and March

Appointment Type	Scheduled	Scheduled who showed	Show Rate	Walk –ins served	Total # Served	Show Rate including Walk- ins
Certification	203	175	86%	29	204	100%
Recertification	695	539	78%	14	553	80%
Total	897	714	80%	43	757	84%

#### Nutrition Ed. Show Rate

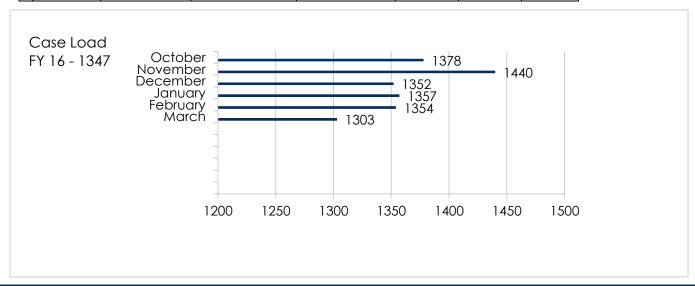
Mid-cert	Scheduled	Scheduled	Show	Walk –ins	Total #	Show Rate
appointment		who	Rate	served	Served	including
type		showed				Walk-ins
High Risk	57	46	79%	3	49	84%
Group,	670	573	86%	48	621	93%
Module						
Total	728	619	85%	51	670	92%

**Vendor Coupon Redemption:** We have 5 stores in Crawford County that are registered Vendors with the State WIC Program.

Redeem Month	Transactions	Amount Redeemed	Amount Paid
January	2615	\$62,303.59	\$60,448.03
February	2235	\$54,478.45	\$53,464.73
March	2329	\$57,130.77	\$56,461.18
Vendor Total	7179	\$173,912.81	\$170,373.94

Below is a summary of the Crawford County residents served this quarter.

	Pregnant	Breastfeeding	Post-Partum	Infant	Child	Total
	Women	women	Women			
January	106	54	116	307	774	1357
February	101	54	121	328	750	1354
March	105	49	112	306	731	1303
Total 1st	312	157	349	941	2255	4014
quarter						



### FIRST QUARTER FISCAL REPORT FOR ALL PUBLIC HEALTH FUNDS

Please note that grant funds and environmental health funds are required to be tracked separately. Monies from those programs are to be utilized only for the purposes of those programs.

District Health (E064)					
Devenue	Drainatad	lon	Feb	Mor	TTI Dog
Revenue	<b>Projected</b> 6,200.00	Jan -	reb -	Mar	TTL Rec.
State Subsidy Bucyrus Subsidy	223,496.85	-		113,089.02	113,089.02
Subdivision Settlement	100,025.64	_		35,513.27	35,513.27
MAC Revenue	24,000.00	-		2,612.64	2,612.64
Vital Statistics	50,000.00	4,135.00	5,050.00	5,010.00	14,195.00
MOHO Park Inspection Fees	4,200.00	4,133.00	5,050.00	3,010.00	14,195.00
Other Revenue	5,480.00		_	10.00	10.00
Advance (Cash from IAP Grant)	-			-	10.00
Total	413,402.49	4,135.00	5,050.00	156,234.93	165,419.93
Total	410,402.40	4,133.00	3,030.00	130,234.93	105,419.95
Expenses	Projected				
Salaries/Fringe	316,981.17	21,902.73	18,488.97	20,072.25	60,463.95
State Remittance	32,928.74	5,971.84	82.50	57.50	6,111.84
Liab/Casualty Ins. Premium	8,000.00	-		-	-
Supplies	18,000.00	-	477.13	418.65	895.78
Equipment	6,100.00	-	3,600.00	-	3,600.00
Contract Services	93,541.12	7,415.20	5,276.79	3,806.95	16,498.94
Travel and Expense	5,260.00	120.64	644.28	173.68	938.60
Contingency Account	20,000.00	-		-	-
Unemployment	10,263.33	-		-	-
Advertising and Printing	2,000.00	-		-	-
Other Expense	3,835.32	946.60	295.43	50.00	1,292.03
MOHO Salaries/Fringe	3,322.00	15.44	1.18	15.60	32.22
MOHO Contract Services	761.86	29.18	58.49	46.32	133.99
MOHO Travel And Expenses	450.00	-		-	-
MOHO Other Expenses/Supplies	301.35	-	2.30	0.50	2.80
Advance Out (Cash to MIECHV Grant)					-
Total	521,744.89	36,401.63	28,927.07	24,641.45	89,970.15
Total Revenue-Expenses	(108,342.40)	(32,266.63)	(23,877.07)	131,593.48	75,449.78

Reserve Balance Fund (E064)	Projected	Jan	Feb	Mar		TTL Rec.
Revenue	0.00	0.00	0.00		0.00	0.00
Expenses	17,702.87	0.00	0.00		0.00	0.00
Total Revenue-Expenses	(17,702.87)	0.00	0.00		0.00	
Nursing Fund (E064)	Projected	Jan	Feb	Mar		TTL Rec.
Revenue	464,670.07	47,975.32	29,078.03		44,782.58	121,835.93
Expenses	555,822.89	32,408.87	47,980.82		31,869.53	112,259.22
Total Revenue-Expenses	(91,152.82)	15,566.45	(18,902.79)		12,913.05	9,576.71
Food Service Fund (E064)	Projected	Jan	Feb	Mar		TTL Rec.
Revenue	62,875.00	0.00	47,593.11		7,071.16	54,664.27
Expenses	72,650.03	3,770.84	4,956.67		4,558.46	13,285.97
Total Revenue-Expenses	(9,775.03)	(3,770.84)	42,636.44		2,512.70	41,378.30
Water System Fund (E064)	Projected	Jan	Feb	Mar		TTL Rec.
Revenue	11,380.00	1,425.31	165.99		1,532.29	3,123.59
Expenses	18,493.12	2,215.69	1,229.56		889.50	4,334.75
Total Revenue-Expenses	(7,113.12)	(790.38)	(1,063.57)		642.79	(1,211.16)
<b>Cⅅ Fund (B028)</b>	Projected	Jan	Feb	Mar		TTL Rec.
Revenue	48,000.00	4,266.72	4,076.54		2,603.31	10,946.57
Expenses	58,896.64	3,487.94	3,410.34		2,224.41	9,122.69
Total Revenue-Expenses	(10,896.64)	778.78	666.20		378.90	1,823.88
Solid Waste Fund (E068)	Projected	Jan	Feb	Mar		TTL Rec.
Revenue	66,000.00	59,900.00	0.00		0.00	59,900.00
Expenses	69,643.48	58,077.95	630.71		644.61	59,353.27
Total Revenue-Expenses	(3,643.48)	1,822.05	(630.71)		(644.61)	546.73
RV Park (EE069)	Projected	Jan	Feb	Mar		TTL Rec.
Revenue	3,444.92	0.00	0.00		0.00	0.00
Expenses	3,395.53	33.80	45.73		401.71	481.24
Total Revenue-Expenses	49.39	(33.80)	(45.73)		(401.71)	(481.24)
		•	•		•	

Swimming Pool Fund (E065)	Projected	Jan	Feb	Mar		TTL Rec.
Revenue	4,100.00		0.00		0.00	0.00
Expenses	3,961.43	58.17	103.59		69.22	230.98
Total Revenue-Expenses	138.57	(58.17)	(103.59)		(69.22)	(230.98)
Sewage Fund (E066)	Projected	Jan	Feb	Mar		TTL Rec.
Revenue	17,992.71	725.00	0.00	iviai	1,612.06	2,337.06
Expenses	25,500.52	1,950.85	1,616.24		1,285.99	4,853.08
Total Revenue-Expenses	(7,507.81)	(1,225.85)	(1,616.24)		326.07	(2,516.02)
MIECHV Grant (T143)	Projected	Jan	Feb	Mar		TTL Rec.
Revenue	148,500.00	=0,:00:00	0.00		0.00	26,400.00
Expenses	148,963.87	10,460.99	8,576.69		9,108.51	28,146.19
Total Revenue-Expenses	(463.87)	15,939.01	(8,576.69)		(9,108.51)	(1,746.19)
PHEP Grant (T152)	Projected	Jan	Feb	Mar		TTL Rec.
Revenue	85,896.00		0.00	IVIAI	0.00	13,257.18
Expenses	87,182.75	3,742.11	3,732.34		3,593.03	11,067.48
Total Revenue-Expenses	(1,286.75)	9,515.07	(3,732.34)		(3,593.03)	2,189.70
·					,	
IAP Grant (T153)	Projected	Jan	Feb	Mar		TTL Rec.
Revenue	0.00	0.00	0.00	Mar	0.00	0.00
Revenue Expenses	0.00 4,170.62	0.00	0.00		1.77	0.00 1.77
Revenue	0.00	0.00	0.00			0.00
Revenue Expenses	0.00 4,170.62	0.00	0.00		1.77	0.00 1.77
Revenue  Expenses  Total Revenue-Expenses	0.00 4,170.62 (4,170.62)	0.00 0.00 0.00	0.00 0.00 0.00		1.77	0.00 1.77 (1.77)
Revenue  Expenses  Total Revenue-Expenses  Help Me Grow (T164)	0.00 4,170.62 (4,170.62) Projected	0.00 0.00 0.00 Jan	0.00 0.00 0.00		1.77 (1.77)	0.00 1.77 (1.77) TTL Rec.
Revenue  Expenses  Total Revenue-Expenses  Help Me Grow (T164)  Revenue	0.00 4,170.62 (4,170.62) Projected 300,886.62	0.00 0.00 0.00 Jan 17,683.50	0.00 0.00 0.00 Feb 33,669.25		1.77 (1.77) 14,835.47	0.00 1.77 (1.77) TTL Rec. 66,188.22
Revenue  Expenses  Total Revenue-Expenses  Help Me Grow (T164)	0.00 4,170.62 (4,170.62) Projected	0.00 0.00 0.00 Jan	0.00 0.00 0.00	Mar	1.77 (1.77)	0.00 1.77 (1.77) TTL Rec.
Revenue  Expenses  Total Revenue-Expenses  Help Me Grow (T164)  Revenue  Expenses	0.00 4,170.62 (4,170.62) Projected 300,886.62 338,935.75	0.00 0.00 0.00 Jan 17,683.50 25,846.47	0.00 0.00 0.00 Feb 33,669.25 23,463.95	Mar	1.77 (1.77) 14,835.47 24,002.85	0.00 1.77 (1.77) TTL Rec. 66,188.22 73,313.27
Revenue  Expenses  Total Revenue-Expenses  Help Me Grow (T164)  Revenue  Expenses	0.00 4,170.62 (4,170.62) Projected 300,886.62 338,935.75	0.00 0.00 0.00 Jan 17,683.50 25,846.47	0.00 0.00 0.00 Feb 33,669.25 23,463.95	Mar	1.77 (1.77) 14,835.47 24,002.85	0.00 1.77 (1.77) TTL Rec. 66,188.22 73,313.27
Revenue  Expenses  Total Revenue-Expenses  Help Me Grow (T164)  Revenue  Expenses	0.00 4,170.62 (4,170.62)  Projected 300,886.62 338,935.75 (38,049.13)  Projected	0.00 0.00 0.00 Jan 17,683.50 25,846.47	0.00 0.00 0.00 Feb 33,669.25 23,463.95	Mar	1.77 (1.77) 14,835.47 24,002.85	0.00 1.77 (1.77) TTL Rec. 66,188.22 73,313.27
Expenses Total Revenue-Expenses  Help Me Grow (T164) Revenue Expenses Total Revenue-Expenses	0.00 4,170.62 (4,170.62)  Projected 300,886.62 338,935.75 (38,049.13)	0.00 0.00 0.00 Jan 17,683.50 25,846.47 (8,162.97) Jan 0.00	0.00 0.00 0.00 Feb 33,669.25 23,463.95 10,205.30 Feb 37,772.00	Mar	1.77 (1.77) 14,835.47 24,002.85 (9,167.38)	0.00 1.77 (1.77) TTL Rec. 66,188.22 73,313.27 (7,125.05)
Revenue  Expenses  Total Revenue-Expenses  Help Me Grow (T164)  Revenue  Expenses  Total Revenue-Expenses  WIC (T075)  Revenue  Expenses	0.00 4,170.62 (4,170.62)  Projected 300,886.62 338,935.75 (38,049.13)  Projected 305,474.81 302,248.52	0.00 0.00 0.00 Jan 17,683.50 25,846.47 (8,162.97) Jan 0.00 22,005.16	0.00 0.00 0.00 Feb 33,669.25 23,463.95 10,205.30 Feb 37,772.00 20,632.41	Mar	1.77 (1.77) 14,835.47 24,002.85 (9,167.38) 0.00 20,952.89	0.00 1.77 (1.77)  TTL Rec. 66,188.22 73,313.27 (7,125.05)  TTL Rec. 37,772.00 63,590.46
Revenue  Expenses  Total Revenue-Expenses  Help Me Grow (T164)  Revenue  Expenses  Total Revenue-Expenses  WIC (T075)  Revenue	0.00 4,170.62 (4,170.62)  Projected 300,886.62 338,935.75 (38,049.13)  Projected 305,474.81 302,248.52	0.00 0.00 0.00 Jan 17,683.50 25,846.47 (8,162.97) Jan 0.00	0.00 0.00 0.00 Feb 33,669.25 23,463.95 10,205.30 Feb 37,772.00	Mar	1.77 (1.77) 14,835.47 24,002.85 (9,167.38)	0.00 1.77 (1.77)  TTL Rec. 66,188.22 73,313.27 (7,125.05)  TTL Rec. 37,772.00
Revenue  Expenses  Total Revenue-Expenses  Help Me Grow (T164)  Revenue  Expenses  Total Revenue-Expenses  WIC (T075)  Revenue  Expenses	0.00 4,170.62 (4,170.62)  Projected 300,886.62 338,935.75 (38,049.13)  Projected 305,474.81 302,248.52	0.00 0.00 0.00 Jan 17,683.50 25,846.47 (8,162.97) Jan 0.00 22,005.16	0.00 0.00 0.00 Feb 33,669.25 23,463.95 10,205.30 Feb 37,772.00 20,632.41	Mar	1.77 (1.77) 14,835.47 24,002.85 (9,167.38) 0.00 20,952.89	0.00 1.77 (1.77)  TTL Rec. 66,188.22 73,313.27 (7,125.05)  TTL Rec. 37,772.00 63,590.46
Revenue  Expenses  Total Revenue-Expenses  Help Me Grow (T164)  Revenue  Expenses  Total Revenue-Expenses  WIC (T075)  Revenue  Expenses  Total Revenue-Expenses	0.00 4,170.62 (4,170.62)  Projected 300,886.62 338,935.75 (38,049.13)  Projected 305,474.81 302,248.52 3,226.29	0.00 0.00 0.00 Jan 17,683.50 25,846.47 (8,162.97)  Jan 0.00 22,005.16 (22,005.16)	0.00 0.00 0.00 0.00 Feb 33,669.25 23,463.95 10,205.30 Feb 37,772.00 20,632.41 17,139.59	Mar	1.77 (1.77) 14,835.47 24,002.85 (9,167.38) 0.00 20,952.89	0.00 1.77 (1.77)  TTL Rec. 66,188.22 73,313.27 (7,125.05)  TTL Rec. 37,772.00 63,590.46 (25,818.46)
Revenue  Expenses  Total Revenue-Expenses  Help Me Grow (T164) Revenue  Expenses  Total Revenue-Expenses  WIC (T075) Revenue  Expenses  Total Revenue-Expenses  Total Revenue-Expenses	0.00 4,170.62 (4,170.62)  Projected 300,886.62 338,935.75 (38,049.13)  Projected 305,474.81 302,248.52 3,226.29  Projected	0.00 0.00 0.00 Jan 17,683.50 25,846.47 (8,162.97) Jan 0.00 22,005.16 (22,005.16)	0.00 0.00 0.00 Feb 33,669.25 23,463.95 10,205.30 Feb 37,772.00 20,632.41 17,139.59 Feb	Mar	1.77 (1.77) 14,835.47 24,002.85 (9,167.38) 0.00 20,952.89	0.00 1.77 (1.77)  TTL Rec. 66,188.22 73,313.27 (7,125.05)  TTL Rec. 37,772.00 63,590.46 (25,818.46)  TTL Rec.
Revenue  Expenses  Total Revenue-Expenses  Help Me Grow (T164) Revenue  Expenses  Total Revenue-Expenses  WIC (T075) Revenue  Expenses  Total Revenue-Expenses  Total Revenue-Expenses	0.00 4,170.62 (4,170.62)  Projected 300,886.62 338,935.75 (38,049.13)  Projected 305,474.81 302,248.52 3,226.29  Projected 12,182.82	0.00 0.00 0.00 Jan 17,683.50 25,846.47 (8,162.97)  Jan 0.00 22,005.16 (22,005.16)  Jan 2,750.64	0.00 0.00 0.00 0.00 Feb 33,669.25 23,463.95 10,205.30 Feb 37,772.00 20,632.41 17,139.59 Feb 0.00	Mar	1.77 (1.77) 14,835.47 24,002.85 (9,167.38) 0.00 20,952.89 (20,952.89)	0.00 1.77 (1.77)  TTL Rec. 66,188.22 73,313.27 (7,125.05)  TTL Rec. 37,772.00 63,590.46 (25,818.46)  TTL Rec. 2,750.64
Revenue  Expenses  Total Revenue-Expenses  Help Me Grow (T164) Revenue  Expenses  Total Revenue-Expenses  WIC (T075) Revenue  Expenses  Total Revenue-Expenses  Total Revenue-Expenses	0.00 4,170.62 (4,170.62)  Projected 300,886.62 338,935.75 (38,049.13)  Projected 305,474.81 302,248.52 3,226.29  Projected	0.00 0.00 0.00 Jan 17,683.50 25,846.47 (8,162.97) Jan 0.00 22,005.16 (22,005.16)	0.00 0.00 0.00 0.00 Feb 33,669.25 23,463.95 10,205.30 Feb 37,772.00 20,632.41 17,139.59 Feb 0.00 886.60	Mar	1.77 (1.77) 14,835.47 24,002.85 (9,167.38) 0.00 20,952.89	0.00 1.77 (1.77)  TTL Rec. 66,188.22 73,313.27 (7,125.05)  TTL Rec. 37,772.00 63,590.46 (25,818.46)  TTL Rec.

#### **NEW YEAR, NEW OFFICE LAYOUT!**

At the end of February, we were able to officially move into the remodeled lower level! Our Vital Statistics (Birth and Death Certificates), Administration and Nursing Divisions are now able to fully provide services in a much more customer-friendly fashion. Stop in to see us if you haven't been here lately!

#### Calendar of Events:

April 20, 2016 – Board of Health meeting, 4:30pm – 1520 Isaac Beal Rd., Bucyrus, OH

April 28, 2016 – Parent Café 6:00-8:00pm – 1520 Isaac Beal Rd., Bucyrus, OH

May 2, 2016 – Reproductive Health Clinic

May 5, 2016 - Parent Café 6:00-8:00pm - 1520 Isaac Beal Rd., Bucyrus, OH

May 12, 2016 – Late Immunization Clinic (open until 6:30pm)

May 12, 2016 - Parent Café 6:00-8:00pm – 1520 Isaac Beal Rd., Bucyrus, OH

May 16, 2016 – Reproductive Health Clinic

May 16,2016 – Community Health Assessment Presentation – Grace Point Church, 683 Portland Way North, Galion, OH

May 18, 2016 – Board of Health meeting, 4:30pm – 1520 Isaac Beal Rd., Bucyrus, OH

May 19, 2016 - Late Immunization Clinic (open until 6:30pm)

May 26, 2016 - Parent Café 6:00-8:00pm - 1520 Isaac Beal Rd., Bucyrus, OH

May 30, 2016 – Offices closed in observance of Memorial Day

June 6, 2016 – Reproductive Health Clinic

June 9, 2016 - Parent Café 6:00-8:00pm – 1520 Isaac Beal Rd., Bucyrus, OH

June 9, 2016 - Late Immunization Clinic (open until 6:30pm)

June 15, 2016 – Board of Health meeting, 4:30pm – 1520 Isaac Beal Rd., Bucyrus, OH

June 16, 2016 - Late Immunization Clinic (open until 6:30pm)

June 20, 2016 - Reproductive Health Clinic

June 23, 2016 - - Parent Café 6:00-8:00pm – 1520 Isaac Beal Rd., Bucyrus, OH

#### **CONTACT US:**

Nursing Division: (419)562-5871 ext. 1209

Environmental Health:

(419)562-5871 ext. 1203

Vital Statistics: (419)562-

5871 ext. 1201

WIC Bucyrus: (419)562-5859

WIC Galion: (419)462-1197

WIC Crestline: (419)683-

2921

Help Me Grow: (419)562-

**4667 option 6** 

Emergency Preparedness: (419)562-5871 ext. 1207

Administrator: (419)562-

5871 ext. 1213

Website:

www.crawfordhealth.com

<u>Nursing Division Clinics</u>: Every Thursday – please call to schedule. All other days available by appointment.

<u>Reproductive Health Clinics</u>: Every 1<sup>st</sup> & 3<sup>rd</sup> Mondays – please call to schedule.

#### **WIC Clinics**:

Bucyrus - 2<sup>nd</sup>, 3<sup>rd</sup> & 4<sup>th</sup> Tuesdays - 8:00am – 5:00pm, 1<sup>st</sup>, 3<sup>rd</sup> & 4<sup>th</sup> Thursdays - 8:00am – 5:00pm, 2<sup>nd</sup> Thursday - 9:30am – 6:30pm and 2<sup>nd</sup> Friday - 8:00am – 5:00pm

Galion - 1st Tuesday 9:30am – 6:30pm, Wednesdays 8:00am – 5:00pm and 1st, 3rd & 4th Friday 8:00am – 5:00pm Crestline - 1st Monday 8:00am – 5:00pm and 3rd Monday 9:30am – 6:30pm



1520 ISAAC BEAL RD., BUCYRUS, OH 44820

PHONE: (419)562-5871

FAX: (419)562-2048

WWW.CRAWFORDHEALTH.COM

Be sure to "Like" Crawford County Public Health on Facebook!