

CRAWFORD COUNTY PUBLIC HEALTH

PREVENT • PROMOTE • PROTECT

July 2018

2018 2nd Quarter Report (April through June)

NALOXONE (NARCAN) DISTRIBUTION

Crawford County Public Health is a recipient of 1,260 doses of Narcan donated by Cardinal Health to be distributed to all local law enforcement agencies in Crawford County, as well as the Marion County Sheriff's office. On April 11, 2018, the first half of that donation was distributed at one of the monthly Chief's meetings.

Pictured to the right is Chief Jeff Shook (New Washington Village PD), Crawford County Sheriff Scott Kent, Chief David Koepke (Bucyrus City PD), and Chief Brian Saterfield (Galion City PD) receiving donated Narcan.



Cardinal Health Narcan Reporting (April – June)

Agency	# Doses Used	# People
Galion PD	3	3
Crawford County Sheriff's Office	2	1
Crestline PD	5	3
Bucyrus PD	0	0
New Washington PD	0	0
Marion County Sheriff	3	1

Preliminary data on the number of unintentional drug overdose deaths for Crawford County residents has been released by the Ohio Department of Health:

Unintentional Drug Overdose Deaths, Crawford County Residents

_	2015	2016	2017
County	Death Count	Death Count	Death Count
Crawford	10	8	17

2018 2ND QUARTER REPORT PAGE 1 OF 16

BOARD OF HEALTH ATTENDANCE & ACTIONS (JANUARY – JUNE, 2018)

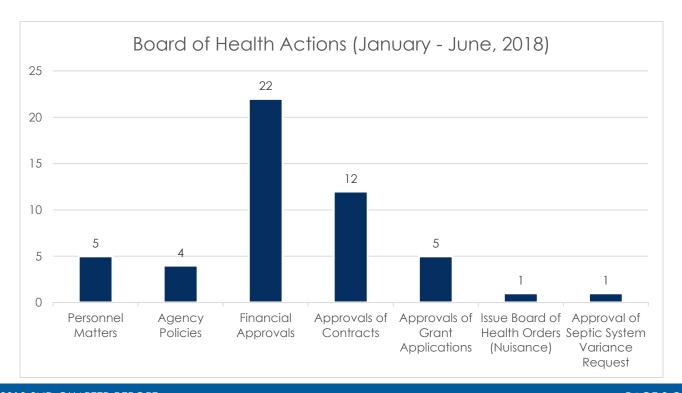
The Board of Health met every 3rd Wednesday of the month plus one extra meeting during the month of June. A special Board of Health meeting was requested for June 4th for purposes of discussing and approving the 2019 Budget.

BOARD OF HEALTH MEMBERS

- Dr. Amanda Kovolyan, Board President (DAC appointed), term ends March 2019
- Dean Sipe (DAC appointed), term ends March 2019
- Bill Scott (DAC appointed), term ends March 2020
- Zach Wolfe (DAC appointed), term ends March 2021
- Scott Woodworth (Licensing Council Rep.), term ends March 2022
- Phyllis Crall, Bucyrus City Representative
- Dan Wirebaugh, Bucyrus City Representative

RECORD OF ATTENDANCE

	Jan 17th	Feb 21st	March 21st	April 18th	May 16th	June 4th	June 20th
Dr. Amanda Kovolyan	X		X	X		X	X
Bill Scott	X	Х	Х	X		Х	X
Scott Woodworth	X	X			Х	X	X
Dean Sipe	X	X	Х	X	Х	Х	X
Zach Wolfe		X	Х		Х		X
Phyllis Crall			Х		Х	Х	
Dan Wirebaugh	Х	Х		Х		Х	



2018 2ND QUARTER REPORT PAGE **2** OF **16**

PHAB ACCREDITATION PROGRESS UPDATES

PHAB In-Person Training Event

The second week of May, as part of the
Accreditation process, our Accreditation
Coordinator (Jenny) was required to participate
in an in-person learning event before we can
submit any documentation for review. The
learning event is held quarterly in the PHAB
(Public Health Accreditation Board) Learning
Center in Alexandria, Virginia. (Costs of the
learning event, including travel and lodging, are
covered by the application fees submitted to
PHAB.)

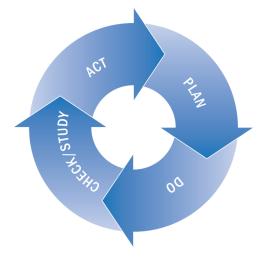


All Staff Performance Management Training

For the month of June, our first all staff training on performance management took the place
of the monthly Accreditation Staff Meeting. Anne Goon, MS, RD, LD, a Public Health
Consultant for OSU's Center for Public Health Practice, shared a beginner's guide-style training
session on quality improvement and performance management concepts and frameworks. In
addition, Anne provided a second session for Directors and CCPH's Performance
Management Writing Team that consisted of examples of how a health department might
apply performance measurements.

Quality Improvement

 Thanks to the assistance provided by OSU Center for Public Health Practice, we were able to wrap up the writing of our Quality Improvement Plan by the end of June. The completion of our Quality Improvement Plan will provide a continuing process of improvement that shows what is actually happening to ensure customer satisfaction. The plan also provides written creditability and is a visible sign of management support and commitment to quality throughout the organization.



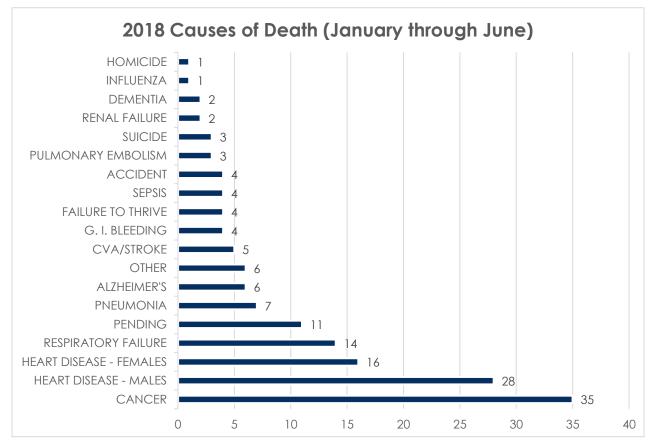
This figure illustrates the Plan-Do-Study-Act cycle that CCPH will utilize for their Quality Improvement Process.

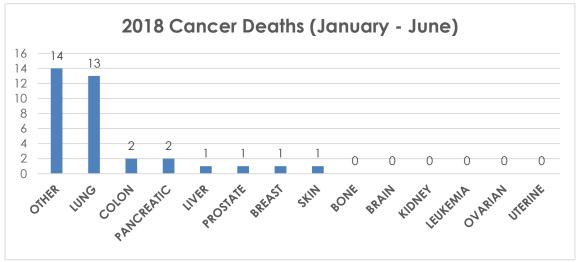
2018 2ND QUARTER REPORT PAGE **3** OF **16**

VITAL STATISTICS

From April 1 – June 30, 2018 our vital statistics Registrar has reported the following:

	April	May	June	YTD Total
Deaths within our Jurisdiction	29	24	18	156
Burial Permits Issued	23	13	11	114
Births within our Jurisdiction	0	0	0	1
Death Certificates requested	81	79	73	550
Birth Certificates requested	96	82	82	584





2018 2ND QUARTER REPORT PAGE **4** OF **16**

NURSING DIVISION HIGHLIGHTS

Immunization Program

• A total of 387 clients were seen and 1,024 vaccines were given in the 1st six months of 2018.

Communicable Disease Investigation

- The Nursing Department investigated the following number of communicable disease cases during the 1st half of the year: 73 Hepatitis C, 20 Hepatitis B, 45 Chlamydia, 28 Influenza, and 28 miscellaneous diseases.
- From January through June we have completed 11 tests for Hepatitis C, 17 test for HIV, 35 for Chlamydia, 35 for Gonorrhea, and have provided 4 pregnancy tests.

CMH (Children with Medical Handicaps)

The Children with Medical Handicaps Program (CMH) is a health care program that links families to a network of quality providers and helps families obtain payment for the services their children need. We currently have 105 children we assist with this program.

Jail Nursing

Nurses worked 719.75 hours at the Crawford County Justice Center from January – June with 555 inmates booked in, 341 physicals completed, 600 sick inmates seen, and 76 inmates seen for drug and alcohol withdrawals.

School Nursing

We are pleased to be able to continue providing services for six schools in Crawford County with contracts in place for the 2018-2019 school year: Buckeye Central, Bucyrus, Colonel Crawford, Crestline, Crestline St. Joe's, and Wynford. Additionally, we also fill in at Fairway/Waycraft when needed.

National Nurses Week

National Nurses Week begins each year on May 6th and ends on May 12th, Florence Nightingales's birthday. We are fortunate to have some pretty amazing nurses working at CCPH covering a wide-variety of services.

In the picture to the right, starting at the top and working left to right, thank you to Amy, Rae, Lisa, Erin (the full-time nurses at the office), Kim, Beth, Whitney, Kara, Crystal (part-time nurses assigned to the schools), as well as Becky, Cassie, & Erica (former nurses once assigned to a school but only working occassionally to fill-in since they needed to leave us to care for their families - but love the job so much they keep coming back!).



2018 2ND QUARTER REPORT PAGE **5** OF **16**

ENVIRONMENTAL HEALTH DIVISION REPORT:

In our food program we received plans for two new mobile food operations, the installation of a new food operation and the remodel of two existing facilities.

NEW MOBILE OPERATIONS: Smokie's Hog, Sandwiches, & Fries and Mark's Homemade Ice Cream.

NEW FOOD OPERATION: Fit, Fab, Fun, LLC

REMODELED/REBUILDING OPERATIONS: Kroger, Wendy's

With the exception of Smokie's Hog, Sandwiches, & Fries located in Crestline Village, the remaining operations are all in Bucyrus City. All plan reviews progressed smoothly and we are anxiously awaiting the opening and reopening of these facilities.

The 2017 grant cycle for the OEPA sewage grant continues with 14 properties in process and several more in the evaluation stage. With the sewage season becoming more active, we are hoping to repair or replace several more systems with the 2017 grant monies. The total allotment for 2017 was \$300,000.00 and we anticipate spending the entire amount on repair and replacement of failing systems throughout the county. If you aware of any residents in the townships that are in need of replacing their sewage systems and that might benefit from our grant, please have them contact our grant administrator, Cindy Brookes at 419-332-2078.



Staff Sanitarians, Michael & Steve, reviewing the plans for the Kroger remodel.

	Env. Healt	th In	spec	tions	s (A	pril - Jui	ne, 20	018)	
		Food	Sewage	Water	Pool	Campground	Mobile Home Park	School	Solid Waste
	Auburn Twp.	3	2		3	2			1
	Bucyrus Twp.	2	2	6					1
	Chatfield Twp.								
	Cranberry Twp.	1	1	1			1		
	Dallas Twp.			1					
	Holmes Twp.	4		5					
NO	Jackson Twp.	1		2					
VSI	Jefferson Twp.	2	3	5					
BDI	Liberty Twp.	1	2						1
SU	Lykens Twp.	5	2	2					
AL	Polk Twp.	2	2				1		2
POLITICAL SUBDIVSION	Sandusky Twp.	1		1					
OLI	Texas Twp.		1						
Ь	Tod Twp.	1	1	1		1			
	Vernon Twp.	1							5
	Whetstone Twp.	1	1	3					1
	Bucyrus City	47			1		6	3	5
	Chatfield Villg								1
	Crestline Villg	18			1		4	1	
	New Washington	7			2				
	North Robinson	1							
	Tiro Villg								

2018 2ND QUARTER REPORT PAGE 6 OF 16

The remainder of the second quarter has mostly been busy conducting food operation, manufactured home park, public swimming pool and campground inspections. The Ohio Department of Commerce officially took over the manufactured home park program this year from the Ohio Manufactured Homes Commission (OMHC). Our department entered a contract to conduct inspections for Crawford County for the Department of Commerce. The actual enforcement of correction of violations noted by our department will be with Department of Commerce.



At the June 2018 Board of Health meeting, this property was deemed as having conditions of a public health nuisance and was referred to the county prosecutor for failure to comply with Board of Health orders.



GET A FLU SHOT THAT PROTECTS AND LASTS!

DRIVE-THRU FLU CLINIC

TUESDAY OCTOBER 16, 2018 3:00-6:00 PM

Crawford County Fairgrounds 610 Whetstone St. Bucyrus, OH 44820 (419) 562-5871



PLEASE BRING YOUR CURRENT HEALTH INSURANCE INFORMATION MOST HEALTH INSURANCES ACCEPTED



SAVE THE DATE & HELP US PREPARE!

On October 16th, we will be holding a drive-thru flu shot clinic that also helps us practice responding to emergency situations. In the event of a true public health emergency in which a vaccine is needed to be distributed, we are responsible for ensuring our entire population is vaccinated within 48 hours. Hosting clinics, like the one we will have at the fairgrounds on October 16th, helps us practice dealing with large volumes of people, controlling the flow of services, and strengthens our ability to respond.

Please plan to come out to the fairgrounds October 16th from 3-6:00pm to get your flu shot!

2018 2ND QUARTER REPORT PAGE **7** OF **16**

HELP ME GROW (HMG) DIVISION







Help Me Grow begins each spring by co-sponsoring the annual Dream Child conference. Over 100 people attended the all-day training featuring presentations on the role social media is placing on self-image and relational skills, school violence and bullying as well as the ethical issues of technology and media in the workplace.

As part of CCPH's Community Health Improvement Plan, our HMG Home Visitors met quarterly with OB staff at AVITA Galion Hospital to develop strategies to improve prenatal outcomes for our community. An initiative that sprang from meeting was providing TREAT Totes for all moms giving birth at AVITA. The tote along with one of the books were funded by UNITED WAY. CRAWFORD READS 20 provided a touch and feel board book. Pictured to the right are various other items and



information in the tote. We want to spread the message that a parent is a child's first and most important teacher and HMG and other child serving agencies are here to support them.

Our program has always felt the support of our community. Each quarter we try to highlight donations provided to our program. Gloria Nelson and Janice Auck from the Chatfield Evangelical Church have been hard at work sewing an enormous amount of items for us. The clothing, blankets, car seat covers and bibs have brought big smiles from our toddlers and babies too. Their next project is sewing infant sleep sacks to help reduce the risk of SIDS or sudden infant death syndrome. Home Visitor Christy Holman has been faithful in picking up the items and offering ideas to sew.



2018 2ND QUARTER REPORT PAGE 8 OF 16

Paw Patrol's Marshall was a huge hit for our Family Connection Meeting. Christy's mom, Becky Barr, former preschool teacher and librarian, read to the children. Becky picked up the pizza too! Deb and Jim Pigman donated their time and supplies once again helping our HMG families plant flower pots at one of our other events. We would like to extend a huge thank you to these individuals and the many who offer ongoing donations!!

As a partner in CRAWFORD READS 20, a book distribution program promoting reading 20 minutes a day to your infant through third grade, we were delighted in being chosen as the recipient of this year's Bucyrus Rotary Auctionfest. Over \$21,000 was donated for the purchase of books. CR20 provides books at HMG events and other gatherings such as First Fridays, Movie Nights, summer lunch programs throughout the county, safety towns and school open houses and literacy events.

Staff were hard at work this quarter as we transitioned to a more rigorous program model. Supervisor, Andrea Kirgis, and the rest of our staff attended multiple trainings and have worked diligently to meet model fidelity standards. This entailed updating and analyzing multiple spreadsheets and providing written narratives about our policy changes. Staff also came in extra early this quarter as the Ohio Department of Health designed an updated data maintenance system. HMG agencies across the state were all trying to enter data into the former system before the switch. With so much





activity on the site, it was down frequently. Our staff met the deadline and the new system will be a much overdue improvement.



CRAWFORD READS 20 (one of the many community initiatives CCPH staff are involved with) was honored to be the recipient of funds from the Bucyrus Rotary Auctionfest. Over \$21,000 was raised to be used for purchasing books.

2018 2ND QUARTER REPORT PAGE **9** OF **16**

WIC DIVISION (FEDERAL FY 2018)

Show Rates for April, May, and June 2018

Appointment Type	Scheduled	Scheduled who showed	Show Rate	Walk –ins	Total # Seen	Show Rate including Walk- ins
Certification	192	172	90%	22	194	101%
Recertification	604	449	74%	17	466	77%
Total	796	621	78%	39	660	83%

Nutrition Ed. Show Rate

Mid-cert appointment type	Scheduled	Scheduled who showed	Show Rate	Walk –ins seen	Total # Seen	Show Rate including Walk-ins
High Risk	70	65	93%	2	67	96%
Group, Module	571	509	89%	34	543	95%
Total	641	574	90%	36	610	95%

This is the 3rd Quarter for FY18

- At the end of this Quarter, we have spent approximately 70% of the Grant.
- We have attended Crawford Community Council, Crawford Childhood Initiative, Family and Children First, Prenatal Outcomes, Dream Child Conference, Monthly Board meetings, Directors Meetings, SMILE group meetings (Supporting Mother Infant Lactation Education), Prenatal Outcomes, State Directors Meeting Webinar, Community Health Assessment meeting, CQI for Public Health, The Fundamentals, WIC Breastfeeding and curriculum, Deanna and Mary attended a state sponsored seminar; Milk Mob, and Monica, Kathy, Jill and Holly all took a CPR class from the Health Department.
- What is going on at WIC; we continue to educate participants on Nutrition and Breastfeeding, along with being a referral program to the many different agencies in the community. We continue to work with the Health Department to make sure our participants are up to date on all of the immunizations that they need and lead screenings. We work with Help Me Grow by referring many of our new pregnant moms to their program for the guidance they may need as a new parent, or a parent of many, or referrals to agencies that may help them in their journey as a parent.
- We submitted our FY19 Solicitation on May 17, 2018.
- **Vendor Redemption Report** We have 4 stores in Crawford County that are Vendors with the State WIC program (Krogers, Wal-Mart, Drug Mart & Save-A-Lot).

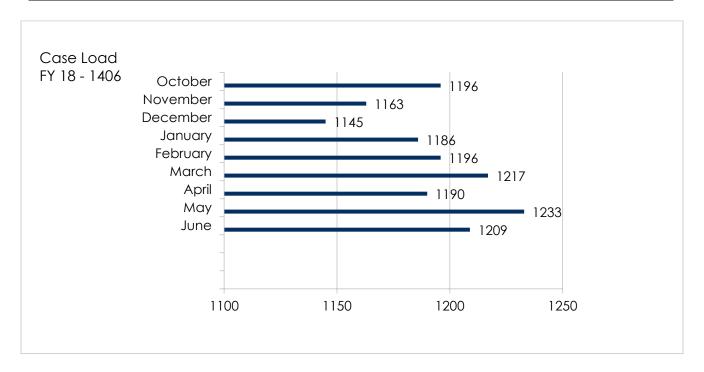
Month Redeemed	Transactions	Amount Redeemed	Amount Paid
April	1874	\$49,214.30	\$48,433.09
May	1872	\$48,340.64	\$47,646.02
June	1802	\$48,450.91	\$47,545.02
Totals	5548	\$146,005.85	\$143,624.13

2018 2ND QUARTER REPORT PAGE **10** OF **16**

• **Breastfeeding Initiation Rates:** April – 65%, May – 64%, June – 66%

Below are Participants we served the last 3 months (pregnant women, breastfeeding women, post-partum women, infants and children) and the total number of **Crawford County** residents served this quarter.

	Pregnant	Breastfeeding	Post-Partum	Infant	Child	Total
	Women	women	Women			
April	111	58	107	286	628	1190
May	119	58	111	290	655	1233
June	120	58	99	300	632	1209
3 month total	350	174	317	876	1,915	3,632



Who is Eligible for WIC?

Who is eligible: Women who are pregnant, breastfeeding or have a baby less than 6 months old, and infants and children up to age 5. To qualify for services you must: live in Ohio, meet WIC income guidelines, have certain nutritional or health risks.

This institution is an equal opportunity provider and employer.

2018 2ND QUARTER REPORT PAGE 11 OF 16

A PEEK AT THE PAST

Each municipality was required to form a Board of Health in 1893, meaning that nearly 2,150 health departments existed in Ohio. It wasn't until the statewide smallpox epidemic in 1917, followed by the nationwide influenza epidemic of 1918, that Ohio realized a more comprehensive and formalized approach to public health was necessary.

In 1919, the Hughes-Griswold Act passed and established that municipalities with at least a population of 5,000 could establish a city health district and that townships and villages could consolidate to form general health districts. Here is a copy of the minutes from that very first Crawford County District Advisory Council meeting held August 8, 1919 that created the county-wide health department.

10	
MINTER.	The adriency Brand, of the branford County Board of Health mut in the brust Room at Bueyone, this Mednesday, aug. 8th 1919 at 20 clock P. M.
	The adrison Board of the brandon County Board of Steath
	week in the land Rome of Burn Olin Meducadar On the
	mur ne une termi derne al sanegone, our mansuay, cuy.
	1919. at. 20 Clock. O.M.
	Members - MM. Otto-Mayor of Buryme. F. M. Biell " Galin bo Mr. Babst " austline
	F. A. Biehl " Lalim
	broth Bakst " " Mostline
	R.K. Randataugh . Jur.
-	William arange VIII.
	Grttfried Miller Bus Invetus Jackson Inf.
	Elmer lerommwett . Polk "
	22. Mills "Holms " 8. Shumsky "Jeffersm" a J. levle "Saydysh" 17. J. Lints "Unattfull" 14. Clelland "Virum"
	S. S. Chumphy " Killingma"
	a. Spurman
	afterfe " sandyete"
	OF-F. Lutz " abatheld "
	As Clelland " Virum "
	Elmir Horrer " Ilallas"
2 6	b C P
	I.E. Ryaw " Brogges "
	M. S. Kies " Milstone"
	answered present when Roll was called.
	The B. of the introduction of the demander
	h PD Production of the Second
-	Mayor & Breyons . Preshest of the Brass of Ger E. Ryan Chairman Jup Truste Bergino Lop Click for a term of one year from the 1st Minday of February 1920
	Charman Ing Instelle Burymo Log. Click, for a term of one
	gear from the 1st Monday of February 1920
	The Board thursproceeded to appoint a Board of Health.
	1 H. O to M. I al all the formand of the man
	for the County, Mored by Elmin, Hooved that ON Inclise MAR
	of Brigans, to elected Member of the Brand seconded by Batst
	carried - Mored by Babst that & a agner. M. Cleustini
	be elected seemed by Arriver, carried & Moored by Batet that
	7 le Pin I shitt to the Build
	Frank Pigman to elected to the Brand, second by Biehl
	carried - Moved by I & Miller that abe Schufer of Lykens Info
	be elected to the Brand - second by. Oh & Kiese - carried - Morel
	by Biell that to a Stilder and of Min Mashington to desert a
	munter, siend by Comunwett. carried!
49	leto wee the file to the to parties of
	Lots were then drawn to determine the term of office of
	each member and resulted as follows. C. a Hildeband - 5 year town. W. G. Carliele - of "
	C. a Hildebank - 5 year town,
	No y Carliele - 4 "
THE RES	V (1) (1 = 2010)
	J. a. agnuv 3 "
	Frank Riginar - 2. ". "
Line .	are Semper
ELES, T	There being no forther prairies on hand, mored by Hise siends
1000	by Batch to adjourn to meet at the call of the President.
1	of Ch
	Ges. E Ryan- Gostan,
Contract of the	Cloudy

2018 2ND QUARTER REPORT PAGE **12** OF **16**

FIRST QUARTER 2018 (APRIL - JUNE) FISCAL REPORT FOR ALL PUBLIC HEALTH FUNDS

Please note that grant funds and environmental health funds are required to be tracked separately. Monies from those programs are to be utilized only for the purposes of those programs.

District Health (E064)					
Revenue	Projected	April	May	Jun	TTL Rec.
State Subsidy	6,277.00	-	-	6,245.38	6,245.38
Bucyrus Subsidy	226,178.04	-	-	-	113,089.02
Subdivision Settlement	67,377.51	-	-	_	33,688.76
Non-Revenue Reimbursement	-	_	-		32.23
MAC Revenue	25,000.00	_	9,805.68	_	17,017.42
Vital Statistics	52,000.00	5,057.00	4,161.00	6,740.34	31,691.34
	,	5,007.00	-, 101.00	-	31,091.34
MOHO Park Inspection Fees	4,950.00	_			-
Advance (Cash from Grants)	-	- 20.00	-	-	-
Pest Prevention Revenue	-	30.00	-	-	120.00
Other Revenue	5,000.00	78.26	286.61	3.00	1,271.11
Total	386,782.55	5,165.26	14,253.29	12,988.72	203,155.26
Expenses	Projected	April	May	Jun	
Salaries/Fringe	411,734.57	27,076.09	24,187.71	33,486.23	166,884.57
State Remittance	43,575.00	8,598.76	57.50	32.50	14,340.50
Transfer Out-Reserve Balance	2,851.16	562.75	-	-	1,227.77
Transfer Out-Support Grants	-	-	-	-	10,000.00
Supplies	8,500.00	514.00	254.02	58.88	1,687.36
Equipment	5,000.00	-	1,044.50	-	1,044.50
Contract Services	71,394.24 5,540.00	2,876.87	3,549.64	3,637.30	20,036.14
Travel and Expense	20,000.00	224.38	448.50	511.25	1,766.27
Contingency Account Accreditation Expense	20,000.00				14,000.00
Advertising and Printing	2,500.00	40.00	-	-	40.00
Other Expense	8,180.00	200.00	1,011.84	23.38	1,553.22
MOHO Salaries/Fringe	3,143.47	119.53	267.73	149.29	553.26
MOHO Contract Services	508.63	33.87	44.33	61.77	224.71
MOHO Travel And Expenses	175.00	-	24.70	11.70	36.40
MOHO Supplies/Other Expenses	113.00	4.89	-	0.93	34.89
MOHO Equipment	50.00	-	-	-	-
MOHO Transfer-Reserve Balance	22.93	0.09	-	-	0.15
Total	603,288.00	40,251.23	30,890.47	37,973.23	233,429.74
Total Revenue-Expenses	(212,310.54)	(35,085.97)	(16,637.18)	(24,984.51)	(30,274.48)
Reserve Balance Fund (B025)	Projected	April	May	Jun	TTL Rec.
	11,844.26	•			
Revenue	-	_,-,-	0.00	0.00	5,321.99
Expenses	11,844.25	0.00	0.00	1,769.35	1,769.35
Total Revenue-Expenses	0.01	2,511.46	0.00	(1,769.35)	3,552.64

2018 2ND QUARTER REPORT PAGE **13** OF **16**

Cⅅ Fund (B028)		April	May	Jun	TTL Rec.
Revenue	50,000.00	3,381.36	3,513.70	3,627.92	18,548.39
Expenses	54,511.74	548.91	5,165.89	3,819.59	20,288.89
Total Revenue-Expenses	(4,511.74)	2,832.45	(1,652.19)	(191.67)	(1,740.50)
Nursing Fund (E064)		April	May	Jun	TTL Rec.
Revenue	557,750.00	38,717.43	56,145.46	16,213.04	179.63
Expenses	666,861.83	50,767.55	41,094.26	61,701.70	902.47
Total Revenue-Expenses	(109,111.83)	(12,050.12)	15,051.20	(45,488.66)	(722.84)
Food Service Fund (E064)		April	May	Jun	TTL Rec.
Revenue	62,775.00	,	925.40	1,258.55	61,247.21
Expenses	73,494.30	8,522.23	4,632.90	5,916.13	33,109.76
Total Revenue-Expenses	(10,719.30)	(7,236.90)	(3,707.50)	(4,657.58)	28,137.45
Mater Occatons From J (5004)				_	
Water System Fund (E064)	45.040.00	April	May	Jun	TTL Rec.
Revenue	15,640.00		2,397.20	1,570.92	9,268.33
Expenses	23,183.83	2,051.72	1,162.68	1,471.37	9,750.85
Total Revenue-Expenses	(7,543.83)	(1,195.08)	1,234.52	99.55	(482.52)
Swim Bool Fund (E065)		A!!	Mari	1	TTI Das
Swim Pool Fund (E065)	4 200 00	April	May	Jun	TTL Rec.
Revenue	4,200.00	4,238.96	0.00	0.00	4,242.17
Revenue Expenses	4,295.87	4,238.96 91.70	0.00	0.00 525.84	4,242.17 908.24
Revenue	<i>'</i>	4,238.96	0.00	0.00	4,242.17
Revenue Expenses	4,295.87	4,238.96 91.70	0.00	0.00 525.84	4,242.17 908.24
Expenses Total Revenue-Expenses	4,295.87	4,238.96 91.70 4,147.26	0.00 122.02 (122.02)	0.00 525.84 (525.84)	4,242.17 908.24 3,333.93
Expenses Total Revenue-Expenses Sewage Fund (E066)	4,295.87 (95.87)	4,238.96 91.70 4,147.26 April	0.00 122.02 (122.02) May	0.00 525.84 (525.84) Jun	4,242.17 908.24 3,333.93 TTL Rec.
Revenue Expenses Total Revenue-Expenses Sewage Fund (E066) Revenue	4,295.87 (95.87)	4,238.96 91.70 4,147.26 April 779.22	0.00 122.02 (122.02) May 3,497.01	0.00 525.84 (525.84) Jun 5,521.55	4,242.17 908.24 3,333.93 TTL Rec. 17,415.48
Revenue Expenses Total Revenue-Expenses Sewage Fund (E066) Revenue Expenses	4,295.87 (95.87) 19,700.00 22,146.26	4,238.96 91.70 4,147.26 April 779.22 1,309.44	0.00 122.02 (122.02) May 3,497.01 1,164.96	0.00 525.84 (525.84) Jun 5,521.55 2,148.74	4,242.17 908.24 3,333.93 TTL Rec. 17,415.48 10,300.54
Revenue Expenses Total Revenue-Expenses Sewage Fund (E066) Revenue	4,295.87 (95.87)	4,238.96 91.70 4,147.26 April 779.22	0.00 122.02 (122.02) May 3,497.01	0.00 525.84 (525.84) Jun 5,521.55	4,242.17 908.24 3,333.93 TTL Rec. 17,415.48
Revenue Expenses Total Revenue-Expenses Sewage Fund (E066) Revenue Expenses	4,295.87 (95.87) 19,700.00 22,146.26	4,238.96 91.70 4,147.26 April 779.22 1,309.44	0.00 122.02 (122.02) May 3,497.01 1,164.96	0.00 525.84 (525.84) Jun 5,521.55 2,148.74	4,242.17 908.24 3,333.93 TTL Rec. 17,415.48 10,300.54
Expenses Total Revenue-Expenses Sewage Fund (E066) Revenue Expenses Total Revenue-Expenses	4,295.87 (95.87) 19,700.00 22,146.26	4,238.96 91.70 4,147.26 April 779.22 1,309.44 (530.22)	0.00 122.02 (122.02) May 3,497.01 1,164.96 2,332.05	0.00 525.84 (525.84) Jun 5,521.55 2,148.74 3,372.81	4,242.17 908.24 3,333.93 TTL Rec. 17,415.48 10,300.54 7,114.94
Expenses Total Revenue-Expenses Sewage Fund (E066) Revenue Expenses Total Revenue-Expenses Solid Waste Fund (E068)	4,295.87 (95.87) 19,700.00 22,146.26	4,238.96 91.70 4,147.26 April 779.22 1,309.44 (530.22)	0.00 122.02 (122.02) May 3,497.01 1,164.96 2,332.05	0.00 525.84 (525.84) Jun 5,521.55 2,148.74 3,372.81	4,242.17 908.24 3,333.93 TTL Rec. 17,415.48 10,300.54 7,114.94 TTL Rec.
Expenses Total Revenue-Expenses Sewage Fund (E066) Revenue Expenses Total Revenue-Expenses Solid Waste Fund (E068) Revenue	4,295.87 (95.87) 19,700.00 22,146.26 (2,446.26)	4,238.96 91.70 4,147.26 April 779.22 1,309.44 (530.22) April 6,000.00	0.00 122.02 (122.02) May 3,497.01 1,164.96 2,332.05 May 0.00	0.00 525.84 (525.84) Jun 5,521.55 2,148.74 3,372.81 Jun 0.00	4,242.17 908.24 3,333.93 TTL Rec. 17,415.48 10,300.54 7,114.94 TTL Rec. 65,925.87
Expenses Total Revenue-Expenses Sewage Fund (E066) Revenue Expenses Total Revenue-Expenses Solid Waste Fund (E068)	4,295.87 (95.87) 19,700.00 22,146.26 (2,446.26)	4,238.96 91.70 4,147.26 April 779.22 1,309.44 (530.22)	0.00 122.02 (122.02) May 3,497.01 1,164.96 2,332.05	0.00 525.84 (525.84) Jun 5,521.55 2,148.74 3,372.81	4,242.17 908.24 3,333.93 TTL Rec. 17,415.48 10,300.54 7,114.94 TTL Rec.
Expenses Total Revenue-Expenses Sewage Fund (E066) Revenue Expenses Total Revenue-Expenses Solid Waste Fund (E068) Revenue Expenses	4,295.87 (95.87) 19,700.00 22,146.26 (2,446.26) 66,000.00 64,239.76	4,238.96 91.70 4,147.26 April 779.22 1,309.44 (530.22) April 6,000.00 718.11	0.00 122.02 (122.02) May 3,497.01 1,164.96 2,332.05 May 0.00 851.91	0.00 525.84 (525.84) Jun 5,521.55 2,148.74 3,372.81 Jun 0.00 778.93	4,242.17 908.24 3,333.93 TTL Rec. 17,415.48 10,300.54 7,114.94 TTL Rec. 65,925.87 61,479.90
Expenses Total Revenue-Expenses Sewage Fund (E066) Revenue Expenses Total Revenue-Expenses Solid Waste Fund (E068) Revenue Expenses	4,295.87 (95.87) 19,700.00 22,146.26 (2,446.26) 66,000.00 64,239.76	4,238.96 91.70 4,147.26 April 779.22 1,309.44 (530.22) April 6,000.00 718.11	0.00 122.02 (122.02) May 3,497.01 1,164.96 2,332.05 May 0.00 851.91	0.00 525.84 (525.84) Jun 5,521.55 2,148.74 3,372.81 Jun 0.00 778.93	4,242.17 908.24 3,333.93 TTL Rec. 17,415.48 10,300.54 7,114.94 TTL Rec. 65,925.87 61,479.90
Expenses Total Revenue-Expenses Sewage Fund (E066) Revenue Expenses Total Revenue-Expenses Solid Waste Fund (E068) Revenue Expenses	4,295.87 (95.87) 19,700.00 22,146.26 (2,446.26) 66,000.00 64,239.76	4,238.96 91.70 4,147.26 April 779.22 1,309.44 (530.22) April 6,000.00 718.11	0.00 122.02 (122.02) May 3,497.01 1,164.96 2,332.05 May 0.00 851.91	0.00 525.84 (525.84) Jun 5,521.55 2,148.74 3,372.81 Jun 0.00 778.93	4,242.17 908.24 3,333.93 TTL Rec. 17,415.48 10,300.54 7,114.94 TTL Rec. 65,925.87 61,479.90
Expenses Total Revenue-Expenses Sewage Fund (E066) Revenue Expenses Total Revenue-Expenses Solid Waste Fund (E068) Revenue Expenses Total Revenue-Expenses	4,295.87 (95.87) 19,700.00 22,146.26 (2,446.26) 66,000.00 64,239.76	4,238.96 91.70 4,147.26 April 779.22 1,309.44 (530.22) April 6,000.00 718.11 5,281.89	0.00 122.02 (122.02) May 3,497.01 1,164.96 2,332.05 May 0.00 851.91 (851.91)	0.00 525.84 (525.84) Jun 5,521.55 2,148.74 3,372.81 Jun 0.00 778.93 (778.93)	4,242.17 908.24 3,333.93 TTL Rec. 17,415.48 10,300.54 7,114.94 TTL Rec. 65,925.87 61,479.90 4,445.97
Revenue Expenses Total Revenue-Expenses Sewage Fund (E066) Revenue Expenses Total Revenue-Expenses Solid Waste Fund (E068) Revenue Expenses Total Revenue-Expenses Revenue Expenses Total Revenue-Expenses	4,295.87 (95.87) 19,700.00 22,146.26 (2,446.26) 66,000.00 64,239.76 1,760.24	4,238.96 91.70 4,147.26 April 779.22 1,309.44 (530.22) April 6,000.00 718.11 5,281.89	0.00 122.02 (122.02) May 3,497.01 1,164.96 2,332.05 May 0.00 851.91 (851.91)	0.00 525.84 (525.84) Jun 5,521.55 2,148.74 3,372.81 Jun 0.00 778.93 (778.93)	4,242.17 908.24 3,333.93 TTL Rec. 17,415.48 10,300.54 7,114.94 TTL Rec. 65,925.87 61,479.90 4,445.97 TTL Rec.
Expenses Total Revenue-Expenses Sewage Fund (E066) Revenue Expenses Total Revenue-Expenses Solid Waste Fund (E068) Revenue Expenses Total Revenue-Expenses Revenue Expenses Total Revenue-Expenses	4,295.87 (95.87) 19,700.00 22,146.26 (2,446.26) 66,000.00 64,239.76 1,760.24	4,238.96 91.70 4,147.26 April 779.22 1,309.44 (530.22) April 6,000.00 718.11 5,281.89 April 3,462.83	0.00 122.02 (122.02) May 3,497.01 1,164.96 2,332.05 May 0.00 851.91 (851.91) May 205.82	0.00 525.84 (525.84) Jun 5,521.55 2,148.74 3,372.81 Jun 0.00 778.93 (778.93) Jun 0.00	4,242.17 908.24 3,333.93 TTL Rec. 17,415.48 10,300.54 7,114.94 TTL Rec. 65,925.87 61,479.90 4,445.97 TTL Rec. 3,671.78

2018 2ND QUARTER REPORT PAGE **14** OF **16**

MAIO (TOZE)					
WIC (T075)	292,902.00	April	May	Jun	TTL Rec.
Revenue	,	21,00	24,144.57	22,773.75	141,371.09
Expenses Total Boyonya Fyronoga	296,047.12	24,144.57	22,773.75	29,851.03	144,322.89
Total Revenue-Expenses	(3,145.12)	(2,640.46)	1,370.82	(7,077.28)	(2,951.80)
PHEP Grant (T152)		April	May	Jun	TTL Rec.
Revenue	77,222.25		759.62	0.00	49,999.98
Expenses	81,433.80	7,747.28	3,388.50	4,550.64	31,956.31
Total Revenue-Expenses	(4,211.55)	13,370.17	(2,628.88)	(4,550.64)	18,043.67
Help Me Grow (T164)		April	May	Jun	TTL Rec.
Revenue	281,000.00	_0, 0.00	50,821.06	493.50	165,286.02
Expenses	524,532.89	33,326.53	29,169.78	36,695.45	201,254.10
Total Revenue-Expenses	(243,532.89)	(10,150.03)	21,651.28	(36,201.95)	(35,968.08)
CHA (TTOOA)		A.a.v.il	Max	l	TTI Dog
CHA (TT084) Revenue	15,380.00	April 0.00	May 0.00	Jun 0.00	TTL Rec. 487.45
Expenses	15,380.00	0.00	0.00	0.00	0.00
Total Revenue-Expenses	0.00	0.00	0.00	0.00	
Total Nevenue Expenses	0.00	0.00	0.00	0.00	0,040.04
HSTS Grant (TT086)		April	May	Jun	TTL Rec.
Revenue	43,681.91	0.00		0.00	15,380.00
Expenses	43,681.91	0.00	0.00	0.00	15,380.00
Total Revenue-Expenses	0.00	0.00	0.00	0.00	0.00
HSTS Grant (TT090)		April	May	Jun	TTL Rec.
Revenue	287,831.46	0.00	,	0.00	0,200.00
Expenses	300,000.00	0.00	0.00	0.00	0.00
Total Revenue-Expenses	(12,168.54)	0.00	2,200.00	0.00	3,200.00
HSTS Grant (TT092)		Amril	Mov	lun	TTL Rec.
Revenue	15,000.00	April 0.00	May 0.00	Jun 0.00	
	15,000.00	0.00	0.00	0.00	0.00
Expenses Total Revenue-Expenses	0.00	0.00			
Total Nevellue-Expenses	0.00	0.00	0.00	0.00	0.00
OVERALL		April	May	Jun	TTL Rec.
ALL REVENUE	2,132,727.52	132,196.55	158,863.13	64,447.95	999,529.81
ALL EXPENSES	2,740,266.93	169,661.49	140,660.40	187,751.21	1,052,199.48
Total Revenue-Expenses		•	•	(123,303.26)	(52,669.67)
I Otal NOVOIIGO EXPONICOS					,

2018 2ND QUARTER REPORT PAGE **15** OF **16**

CALENDAR OF EVENTS:

August 4, 2018 - Immunization Clinic

August 4, 2018 – WIC Baby Shower @ Galion Avita, 6:00pm

August 8, 2018 – School Shot Clinic @ Bucyrus Middle School (8am-noon)

August 8, 2018 – School Shot Clinic @ Crestline School (1pm – 4pm)

August 9, 2018 – Late Immunization Clinic (open until 6:30pm)

August 14, 2018 – School Shot Clinic @ Hannah Crawford (9am-1pm)

August 14, 2018 – School Shot Clinic @ Wynford HS (6pm-8:30pm)

August 15, 2018 – School Shot Clinic @ St. John's Lutheran Church, New Washington (9am – 11:30am)

August 15, 208 – Board of Health meeting, 4:30pm – 1520 Isaac Beal Rd., Bucyrus, OH

August 16, 2018 - Late Immunization Clinic (open until 6:30pm)

August 16-18, 2018 – Bucyrus Bratwurst Festival

August 17, 2018 - SPROUTS, 1:00-3:00pm (Breastfeeding Support Group)

August 22, 2018 – Immunization Clinic

August 29, 2018 – Immunization Clinic

September 3, 2018 – Offices Closed in observance of Labor Day

September 6, 2018 – Immunization Clinic

September 13, 2018 – Late Immunization Clinic (open until 6:30pm)

September 19, 2018 - Board of Health meeting, 4:30pm – 1520 Isaac Beal Rd., Bucyrus, OH

September 20, 2018 – Late Immunization Clinic (open until 6:30pm)

September 21, 2018 - SPROUTS, 1:00-3:00pm (Breastfeeding Support Group)

September 27, 2018 – Immunization Clinic

Watch for Announcements regarding upocming Flu Shot Clinics

CONTACT US:

Nursing Division: (419)562-5871 option 3

Environmental Health: (419)562-5871 option 4

Vital Statistics: (419)562-5871 option 2

WIC Bucyrus: (419)562-5859

WIC Galion: (419)462-1197

WIC Crestline: (419)683-2921

Help Me Grow: (419)562-4667

Emergency Preparedness: (419)562-5871 ext. 1207

Administrator (Kate): (419)562-

5871 ext. 1213

Website:

www.crawfordhealth.org



<u>Nursing Division Clinics</u>: Every Thursday – please call to schedule. All other days available by appointment.

WIC Clinics:

Bucyrus - 2nd, 3rd & 4th Tuesdays - 8:00am - 5:00pm, 1st, 3rd & 4th Thursdays - 8:00am - 5:00pm, 2nd Thursday - 9:30am - 6:30pm and 2nd Friday - 8:00am - 5:00pm

Galion - 1st Tuesday 9:30am – 6:30pm, Every Wednesday 8:00am – 5:00pm, and the 1st, 3rd & 4th Friday 8:00am – 5:00pm

Crestline - 1st Monday 8:00am - 5:00pm and 3rd Monday 9:30am - 6:30pm

2018 2ND QUARTER REPORT PAGE 16 OF 16